



Application Guide - Diaphragms

GRADE	POLYMER TYPE	GENERAL APPLICATION			
D10 Natural Rubber	Natural Rubber Polyisoprene/SBR	Inorganic salt solutions, dilute mineral acids, alkalies and salts. Abrasive services Not resistant to Oxidizing media, oils or most organic solvents will attack it.			
	Sulphur cured and carbon black reinforced				
D15 White Natural Rubber	Natural Rubber Polyisoprene/SBR	Food and pharmaceuticals, toothpaste, brewing, dairy			
	Sulphur cured and white reinforced	g,,			
D20 EPDM	Ethylene Propylene Diene (EPDM)	Salts in water, acids and alkalies, ozone, intermitten steam.			
	Organic peroxide cured, carbon black reinforced	Sterilisation			
D30 Butyl Rubber	Isobutylene Isoprene (IIR)	Dilute mineral acids and alkalies, gases, acidic slurries, chlorine free hydrochloric acid,			
	Sulphur cured and carbon black reinforced	resistance to concentrated acids is good with some important exceptions as nitric or sulphuric acids			
D40 Nitrile	Butadiene Acrylonitrile	Oily air, lubricating oil, cutting oils, fuel oils, animal and vegetable oils, aviation kerosen,			
Nitrie		LPG Generally resistant to oils and solvents.			
D50 Neoprene ®	Polychloroprene	Abrasive slurries containing hydrocarbons, oily air, natural gas Resistant to attack by			
	Non sulphur cured carbon black reinforced	ozone, sunlight, oils, gasoline, and aromatic or halogenated solvents but easily permeated by water			
D60 Hypalon ®	Chlorosuphonated polyethylene	Outstanding resistance to ozone and oxidizing agents except fuming nitric and sulfuric			
пураюн ©	Non sulphur cured carbon black reinforced	acids. Oil resistance is good. Dilute / Medium acids, sodium hypochlorite, chlorine gas			
D70 Viton ®	<u>Vinylidenefluoride-hexafluoro</u> <u>propyleneco-polymer</u>	Strong sulphuric acid, chlorine gas, oils, certain aromatic solvents			
	Carbon black reinforced				
D92 PTFE/EPDM	Virgin PTFE + Ethylene Propylene Diene	Strong acids, alkalies and salts in water at high temperature, Biopharmaceuticals			
	Two piece Bayonet fitting				
D93 PTFE/BUTYL	<u>Virgin PTFE + IIR</u>	Strong acids at low-medium temperature			
THE/BUTTL	Two piece Bayonet fitting				
D97 PTFE/Viton ®	<u>Virgin PTFE + Vinylidenefluoride-hexafluoro</u> <u>propylene copolymer</u>	Strong acids, solvents, chlorine, bromine at higher temperature			
	Two piece Bayonet fitting				

Vacuum reinforced diaphragms are available and will contain a steel stud and be designated by additional code letter (V) e.. D10V Because of the steel stud these diaphragms can be used on services where conventional bronze studs are prohibited e.g. use of D40V on acetylene.

^{*}Other speciality customised diaphragm material available to suit individual requirement made out of various polymers

Weir Type Diaphragm Valves - DIAVAL® Series W



Main Duties / Limits of use

Liquids compatible with materials of construction, acc. to Directive 2014/68/EU Annex II tables 8 (group 1*) & 9 (group 2*) up to category I Rubber Diaph.

PS:16 bar DN10-50 (Art.4-Parr.3)

PS:10 bar DN65-150 (Art.4-Parr.3)

PS:6 bar DN200 (Art.4-Parr.3)

PS:5 bar DN250 (Art.4-Parr.3)

PS:4 bar DN300 (Art.4-Parr.3)

PTFE Diaph.

PS:10 bar DN10-125 (Art.4-Parr.3)

PS:6 bar DN150 (Art.4-Parr.3)

Combination of Body + Lining + Diaphragm determines the P-T limit of use of the valve

Questions referring to chemical resistance, please consult us

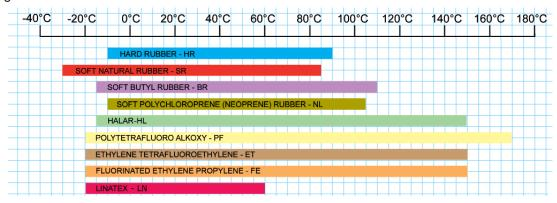
Observe also pressure/temperature limits on diagrams under

*Classification of fluids (group 1 or 2) acc. to Directive 2014/68/EU, Article 13

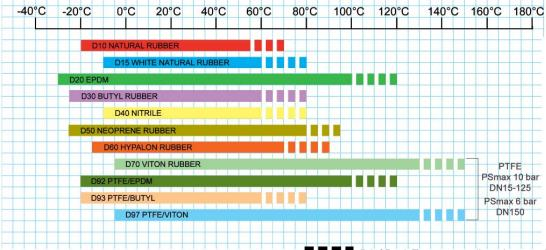
Bodies (Ductile iron)



Linings



Diaphragms

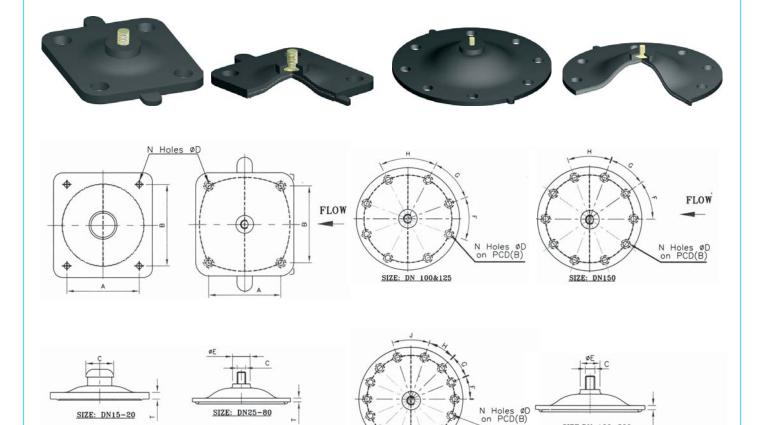


Brief Peak Temperature (less than one hour)

Temperature Values are for neutral fluids and not plotted against any pressure parameter, the application engineer should consider that working limits are affected by the actual pressure / temperature relationship. Temperature values also depends on medium through the valve.



Main Spare Diaphragms Dimensions



DIMENSIONS OF DIAPHRAGM								ANGL	ANGLES BETWEEN THE HOLES			
DN	Α	В	С	ØE	ØD	Nº HOLES	Т	F	G	Н	J	
15	33	37	Ø12.7		7.0	4	6.0					
20	40	44	Ø12.7		8.5	4	6.5					
25	46	54	1/4" BSW	18.0	9.5	4	6.15					
32	60	67	1/4" BSW	18.0	10.0	4	7.5					
40	65	70	1/4" BSW	22.2	11.5	4	7.5					
50	78	83	1/4" BSW	25.6	11.5	4	7.5					
65	95	102	5/16" BSW	29.0	14.0	4	7.5					
80	114	127	5/16" BSW	32.0	18.0	4	8.0					
100		Ø194	5/16" BSW	37.0	16.0	8	10.0	40°	42°	56°		
125		Ø222	3/8" BSW	44.5	17.3	8	11.5	43°20'	43°20'	50°		
150		Ø273	3/8" BSW	50.0	18.5	10	11.5	35°	35°	40°		
200		Ø381	7/8" BSW	63.0	20.0	14	10.0	22°30'	22°30'	27°	36°	
250		Ø438	7/8" BSW	76.0	22.0	14	14.0	22°30'	22°30'	22°30'	45°	
300		Ø508	7/8" BSW	89.0	25.0	14	15.5	24°	24°	24°	36°	

SIZE: DN200-300

Dimensions in mm subject to manufacturing tolerance

SIZE:DN 100-300